UNITED STATES SECURITIES AND EXCHANGE COMMISSION

Washington, D.C. 20549

FORM 8-K

CURRENT REPORT Pursuant to Section 13 or 15(d) of the Securities Exchange Act of 1934

Date of Report (Date of earliest event reported): November 3, 2023

FULGENT GENETICS, INC.

(Exact Name of Registrant as Specified in Charter) 001-37894

(Commission File Number)

Delaware (State or other jurisdiction of

incorporation)

81-2621304

(IRS Employer Identification No.)

4399 Santa Anita Avenue 91731 El Monte, California (Address of Principal Executive Offices) (Zip Code) (626) 350-0537 (Registrant's telephone number, including area code) Check the appropriate box below if the Form 8-K filing is intended to simultaneously satisfy the filing obligation of the registrant under any of the following provisions: Written communications pursuant to Rule 425 under the Securities Act (17 CFR 230.425) Soliciting material pursuant to Rule 14a-12 under the Exchange Act (17 CFR 240.14a-12) Pre-commencement communications pursuant to Rule 14d-2(b) under the Exchange Act (17 CFR 240.14d-2(b)) Pre-commencement communications pursuant to Rule 13e-4(c) under the Exchange Act (17 CFR 240.13e-4(c)) Securities registered pursuant to Section 12(b) of the Act: Title of each class Trading Symbol(s) Name of each exchange on which registered The Nasdaq Stock Market Common Stock, par value \$0.0001 per share FLGT (Nasdaq Global Market) Indicate by check mark whether the registrant is an emerging growth company as defined in Rule 405 of the Securities Act of 1933 (§230.405 of this chapter) or Rule 12b-2 of the Securities Exchange Act of 1934 (§240.12b-2 of this chapter). Emerging growth company \square If an emerging growth company, indicate by check mark if the registrant has elected not to use the extended transition period for complying with any new or revised financial accounting standards provided pursuant to Section 13(a) of the Exchange Act. \Box

Item 2.02 Results of Operations and Financial Condition.

On November 3, 2023, Fulgent Genetics, Inc. (the "Company") issued a press release announcing its financial results for the fiscal quarter ended September 30, 2023. A copy of the Company's press release containing this information is being furnished as Exhibit 99.1 to this Current Report on Form 8-K.

Item 7.01 Regulation FD Disclosure.

From time to time, the Company presents and/or distributes slides and presentations to the investment community to provide updates and summaries of its business. On November 3, 2023, the Company updated its investor presentation, which is available on the Investor Relations section of the Company's website at http://ir.fulgentgenetics.com. This presentation is also furnished as Exhibit 99.2 to this Current Report on Form 8-K.

The information in Items 2.02 and 7.01, including Exhibits 99.1 and 99.2, is being furnished and shall not be deemed "filed" for purposes of Section 18 of the Securities Exchange Act of 1934, as amended (the "Exchange Act"), or otherwise subject to the liabilities of that Section, nor shall it be deemed incorporated by reference into any registration statement or other filing under the Securities Act of 1933, as amended, or the Exchange Act, except as shall be expressly set forth by specific reference in such filing.

Item 9.01 Financial Statements and Exhibits.

(d) Exhibits.

Exhibit	
No.	Description
99.1	Press Release of Fulgent Genetics, Inc., dated November 3, 2023
99.2	Corporate Presentation of Fulgent Genetics, Inc.
104	Cover Page Interactive Data File (embedded within the Inline XBRL document)

SIGNATURE

Pursuant to the requirements of the Securities Exchange Act of 1934, the registrant has duly caused this report to be signed on its behalf by the undersigned hereunto duly authorized.

Date: November 3, 2023 FULGENT GENETICS, INC.

By: /s/ Paul Kim

Name: Paul Kim

Title: Chief Financial Officer

Fulgent Reports Third Quarter 2023 Financial Results

- Core Revenue of \$66 million represents Growth of 17% Year-over-Year
- Additional Reimbursement from COVID-19 Test Sales yields Revenue of \$19 million, for Total Revenue of \$85 million
- Reiterates Full Year 2023 Core Revenue Guidance of \$260 million

EL MONTE, CA, November 3, 2023 — Fulgent Genetics, Inc. (NASDAQ: FLGT) ("Fulgent" or the "Company"), a technology-based company with a well-established clinical diagnostic business and a therapeutic development business, today announced financial results for its third quarter ended September 30, 2023.

Third Quarter 2023 Results:

- Total Revenue of \$85 million
- Core Revenue¹ grew 17% year-over-year to \$66 million
- GAAP loss of \$13.1 million, or \$0.44 per share
- Non-GAAP loss of \$11.7 million, or \$0.39 per share
- Adjusted EBITDA of \$18.1 million
- Generated cash flow from operations of \$10.2 million
- Cash, cash equivalents, and investments in marketable securities of \$851 million as of September 30, 2023

Note:

1) Core Revenue excludes revenue from COVID-19 testing products and services including COVID-19 NGS testing revenue.

Non-GAAP income (loss), non-GAAP income (loss) per share, and adjusted EBITDA income (loss) are described below under "Note Regarding Non-GAAP Financial Measures" and are reconciled to the most directly comparable GAAP financial measure, GAAP income (loss), in the accompanying tables.

Commenting on the results, Ming Hsieh, Chairman of the Board and Chief Executive Officer, said, "We continue to see good momentum in our core business, with particular strength in precision diagnostics. I am pleased with the trajectory of the business and our ability to use our resources efficiently as we continue to grow our core revenue. At the same time, we are advancing our therapeutics development business, Fulgent Pharma, with ongoing clinical data of our lead drug candidate, FID-007, being presented tomorrow at the Society for Immunotherapy of Cancer annual meeting in San Diego. We believe these data continue to support our program, and we are excited to initiate Phase 2 studies of FID-007 in head and neck cancer in the first quarter of 2024."

Paul Kim, Chief Financial Officer, added, "We are pleased with our performance as we near the end of 2023, with momentum in the business and a strong financial profile. Even as we continue to invest in our business and repurchase shares, we are maintaining an enviable cash position with which to execute our strategy in 2024 and beyond."

Outlook:

For the full year 2023, Fulgent expects:

- Core Revenue of approximately \$260 million
- GAAP loss of approximately \$2.15 per share
- Non-GAAP loss of \$0.95 per share
- Cash, cash equivalents, and investments in marketable securities of approximately \$830 million as of December 31, 2023*
- * Cash expenditures may be higher or lower than currently estimated due to a variety of facts and circumstances, including as a result of the Company's ongoing stock repurchase program or other expenditures outside of ordinary course.

Conference Call Information

Fulgent will host a conference call for the investment community today at 8:30 AM ET (5:30 AM PT) to discuss its third quarter 2023 results. The call may be accessed through a live audio webcast on the Investor Relations section of the Company's website, https://ir.fulgentgenetics.com/. An audio replay will be available at the same location.

Note Regarding Non-GAAP Financial Measures

Certain information set forth in this press release, including non-GAAP income (loss), non-GAAP income (loss) per share, and adjusted EBITDA income (loss) are non-GAAP financial measures. Fulgent believes this information is useful to investors because it provides a basis for measuring the performance of the Company's business, excluding certain income or expense items that management believes are not directly attributable to the Company's operating results. Fulgent defines non-GAAP income (loss) as net income (loss) calculated in accordance with accounting principles generally accepted in the United States of America, or GAAP, plus amortization of intangible assets, plus restructuring costs, plus acquisition-related costs, including banking fees and legal fees associated with acquisitions, plus equity-based compensation expenses, plus or minus the non-GAAP tax effect, and plus or minus other charges or gains, as identified, that management believes are not representative of the Company's operations. For the year 2022, the non-GAAP tax effect is calculated by applying the statutory corporate tax rate on the amortization of intangible assets, restructuring costs, acquisition-related costs, and equity-based compensation expenses. For the year 2023, the non-GAAP tax effect is calculated by excluding from the GAAP provision the impact of the amortization of intangible assets, restructuring costs, acquisition-related costs, and equity-based compensation expenses. Fulgent defines adjusted EBITDA income (loss) as GAAP income (loss) plus or minus interest (expense) income, plus or minus provisions (benefits) for income taxes, plus restructuring costs, plus acquisition-related costs, plus equity-based compensation expenses, plus depreciation and amortization, and plus or minus other charges or gains, as identified, that management believes are not representative of the Company's operations. Fulgent may continue to incur expenses similar to the items added to or subtracted from GAAP income (loss) to calculate non-GAAP in

items are unusual, infrequent or non-recurring. Management uses these non-GAAP financial measures along with the most directly comparable GAAP financial measure of net income (loss) in evaluating the Company's operating performance. Non-GAAP financial measures should not be considered in isolation from, or as a substitute for, financial information presented in conformity with GAAP, and non-GAAP financial measures as reported by Fulgent may not be comparable to similarly titled metrics reported by other companies.

About Fulgent

Fulgent is a technology-based company with a well-established clinical diagnostic business and a therapeutic development business. Fulgent's clinical diagnostic business offers molecular diagnostic testing services, comprehensive genetic testing, and high-quality anatomic pathology laboratory services designed to provide physicians and patients with clinically actionable diagnostic information to improve the quality of patient care. Fulgent's therapeutic development business is focused on developing drug candidates for treating a broad range of cancers using a novel nanoencapsulation and targeted therapy platform designed to improve the therapeutic window and pharmacokinetic profile of new and existing cancer drugs. The Company aims to transform from a genomic diagnostic business into a fully integrated precision medicine company.

Forward-Looking Statements

This press release contains forward-looking statements within the meaning of the Private Securities Litigation Reform Act of 1995. Examples of forward-looking statements in this press release include statements about, among other things: future performance; guidance regarding expected quarterly and annual financial results, core revenues, GAAP loss, and non-GAAP loss; evaluations and judgments regarding the stability of certain revenue sources, the Company's cash position and sufficiency of its resources, momentum, trajectory, vision, future opportunities and future growth of the Company's testing services and technologies and expansion; the Company's research and development efforts, including any implications that the results of earlier clinical trials will be representative or consistent with later clinical trials and the expected timing of enrollment for these trials or the availability of data or results of these trials; the Company's identification and evaluation of opportunities and its ability to capitalize on opportunities, capture market share, or expand its presence in certain markets; and the Company's ability to continue to grow its business.

Forward-looking statements are statements other than historical facts and relate to future events or circumstances or the Company's future performance, and they are based on management's current assumptions, expectations, and beliefs concerning future developments and their potential effect on the Company's business. These forward-looking statements are subject to a number of risks and uncertainties, which may cause the forward-looking events and circumstances described in this press release to not occur, and actual results to differ materially and adversely from those described in or implied by the forward-looking statements. These risks and uncertainties include, among others: the market potential for, and the rate and degree of market adoption of, the Company's tests, including its Beacon787 panel; its ability to maintain turnaround times and otherwise keep pace with rapidly changing technology; the Company's ability to maintain the low internal costs of its business model; the Company's ability to maintain an acceptable margin; risks related to volatility in the Company's results, which can fluctuate significantly from period to period; risks associated with the composition of the Company's customer

base, which can fluctuate from period to period and can be comprised of a small number of customers that account for a significant portion of the Company's revenue; the Company's level of success in obtaining coverage and adequate reimbursement and collectability levels from third-party payors for its tests and testing services; the Company's level of success in establishing and obtaining the intended benefits from partnerships, strategic investments, joint ventures, acquisitions, or other relationships; the success of the Company's development efforts, including the Company's ability to progress its candidates through clinical trials on the timelines expected; the Company's compliance with the various evolving and complex laws and regulations applicable to its business and its industry; and the Company's ability to protect its proprietary technology and intellectual property. As a result of these risks and uncertainties, forward-looking statements should not be relied on or viewed as predictions of future events.

The forward-looking statements made in this press release speak only as of the date of this press release, and the Company assumes no obligation to update publicly any such forward-looking statements to reflect actual results or to changes in expectations, except as otherwise required by law.

The Company's reports filed with the U.S. Securities and Exchange Commission, or the SEC, including its annual report on Form 10-K for the fiscal year ended December 31, 2022, filed with the SEC on February 28, 2023, and the other reports it files from time to time, including subsequently filed annual, quarterly and current reports, are made available on the Company's website upon their filing with the SEC. These reports contain more information about the Company, its business and the risks affecting its business, as well as its results of operations for the periods covered by the financial results included in this press release.

Investor Relations Contact:

The Blueshirt Group Melanie Solomon, melanie@blueshirtgroup.com

FULGENT GENETICS, INC. Condensed Consolidated Balance Sheet Data September 30, 2023 and December 31, 2022 (in thousands)

	 September 30,	December 31,			
	 2023	2022			
ASSETS:					
Cash and cash equivalents	\$ 84,076	\$	79,506		
Investments in marketable securities	767,385		773,377		
Accounts receivable, net	49,277		52,749		
Property, plant, and equipment, net	85,265		81,353		
Other assets	372,395		399,068		
Total assets	\$ 1,358,398	\$	1,386,053		
LIABILITIES & EQUITY:					
Accounts payable, accrued liabilities and other liabilities	\$ 96,564	\$	116,178		
Total stockholders' equity	1,261,834		1,269,875		
Total liabilities & equity	\$ 1,358,398	\$	1,386,053		

FULGENT GENETICS, INC.

Condensed Consolidated Statement of Operations Data Three and Nine Months Ended September 30, 2023 and 2022 (in thousands, except per share data) (unaudited)

	Three Months Ended September 30,					Nine Months Ended September 30,			
		2023		2022		2023		2022	
Revenue	\$	84,687	\$	105,655	\$	218,708	\$	551,264	
Cost of revenue (1)	<u></u>	44,843		59,560		139,481		197,350	
Gross profit		39,844		46,095		79,227	_	353,914	
Operating expenses:									
Research and development (1)		10,014		7,507		29,488		20,401	
Selling and marketing (1)		10,161		9,859		30,967		28,665	
General and administrative (1)		17,498		26,266		57,293		82,281	
Amortization of intangible assets		1,957		2,006		5,887		4,487	
Restructuring costs		<u> </u>		105				3,001	
Total operating expenses	<u></u>	39,630		45,743		123,635		138,835	
Operating income (loss)		214		352		(44,408)		215,079	
Interest and other income, net		6,646		1,405		15,519		2,408	
Income (loss) before income taxes		6,860		1,757		(28,889)		217,487	
Provision for income taxes		20,326		414		12,016		51,488	
Net (loss) income from consolidated operations		(13,466)		1,343		(40,905)		165,999	
Net loss attributable to noncontrolling interests		359		376		1,229		1,236	
Net (loss) income attributable to Fulgent	\$	(13,107)	\$	1,719	\$	(39,676)	\$	167,235	
Net (loss) income per common share attributable to Fulgent:									
Basic	\$	(0.44)	\$	0.06	\$	(1.33)	\$	5.53	
Diluted	\$	(0.44)	\$	0.06	\$	(1.33)	\$	5.38	
Weighted average common shares:									
Basic		30,013		30,174		29,789		30,256	
Diluted		30,013		30,867		29,789		31,107	
(1) Equity-based compensation expense was allocated as follows:									
Cost of revenue	\$	2,621	\$	2,475	\$	7,374	\$	6,183	
Research and development		3,782		2,687		10,900		7,110	
Selling and marketing		1,189		1,243		3,644		3,148	
General and administrative		3,310		2,567		9,572		6,177	
Total equity-based compensation expense	\$	10,902	\$	8,972	\$	31,490	\$	22,618	

FULGENT GENETICS, INC.

Non-GAAP Income (Loss) Reconciliation

Three and Nine Months Ended September 30, 2023 and 2022

(in thousands, except per share data)

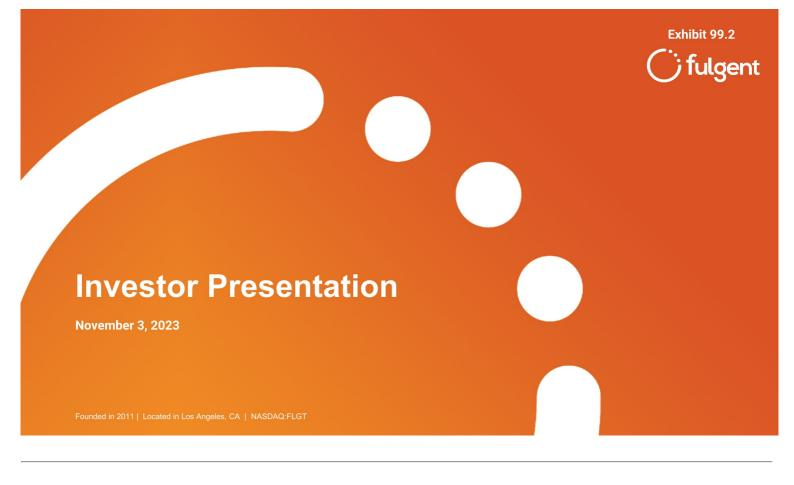
	Three Months Ended September 30,				Nine Months Ended September 30,			
		2023		2022		2023		2022
Net (loss) income attributable to Fulgent	\$	(13,107)	\$	1,719	\$	(39,676)	\$	167,235
Amortization of intangible assets		1,957		2,006		5,887		4,487
Restructuring costs		_		105		_		3,001
Acquisition-related costs		_		166		_		6,575
Equity-based compensation expense		10,902		8,972		31,490		22,618
Non-GAAP tax effect (1)		(11,402)		(3,150)		(18,267)		(10,271)
Non-GAAP (loss) income attributable to Fulgent	\$	(11,650)	\$	9,818	\$	(20,566)	\$	193,645
Net (loss) income per common share attributable to Fulgent:								
Basic	\$	(0.44)	\$	0.06	\$	(1.33)	\$	5.53
Diluted	\$	(0.44)	\$	0.06	\$	(1.33)	\$	5.38
Non-GAAP (loss) income per common share attributable to Fulgent:								
Basic	\$	(0.39)	\$	0.33	\$	(0.69)	\$	6.40
Diluted	\$	(0.39)	\$	0.32	\$	(0.69)	\$	6.23
Weighted average common shares:								
Basic		30,013		30,174		29,789		30,256
Diluted		30,013		30,867		29,789		31,107

(1) Tax rates as follows:

Corporate tax rate of 28% for the three and nine months ended September 30, 2022. During the three months ended September 30, 2023, the Company established a valuation allowance for deferred tax assets.

FULGENT GENETICS, INC. Non-GAAP Adjusted EBITDA Reconciliation Three and Nine Months Ended September 30, 2023 and 2022 (in thousands)

	Three Months Ended September 30,					Nine Months Ended September 30,				
	2023		2022		2023			2022		
Net (loss) income attributable to Fulgent	\$	(13,107)	\$	1,719	\$	(39,676)	\$	167,235		
Interest income, net		(6,402)		(1,452)		(15,177)		(1,587)		
Provision for income taxes		20,326		414		12,016		51,488		
Restructuring costs		_		105		_		3,001		
Acquisition-related costs		_		166		_		6,575		
Equity-based compensation expense		10,902		8,972		31,490		22,618		
Depreciation and amortization		6,419		9,820		19,610		22,860		
Adjusted EBITDA	\$	18,138	\$	19,744	\$	8,263	\$	272,190		



Disclaimer

Forward-Looking Statements and Market Data

This presentation contains forward-looking statements, which are statements other than those of historical facts and which represent the estimates and expectations of Fulgent Genetics, Inc. (the "Company") about future events based on current views and assumptions. Examples of forward-looking statements made in this presentation include, among others, those related to long-term upside or value, management of risk, anticipated growth and positioning, addressable market estimates, the Company's mission, vision and strategies, the success of its business model and strategy, anticipated future revenue and guidance, evaluations and judgments regarding the Company's business, products, technologies, competitive landscape, scalability, plans regarding development and launch of potential future products, and any businesses the Company may seek to acquire or has acquired or has invested in or may seek to invest in, including statements regarding Fulgent Pharma Holdings, Inc. ("Fulgent Pharma"), Inform Diagnostics, CSI Laboratories, and any potential synergies, or transformation of the Company's business, long-term visions and strategies, including, with respect to Fulgent Pharma, those designated to create a vertically integrated solution for cancer care, the clinical development of Fulgent Pharma's pipeline and related statements and assumptions regarding development timelines, any potentially accelerated pathway for regulatory approval, the potential safety and efficacy of the nanodrug delivery platform and any related therapeutic candidates, the potential market size for these candidates and platforms and the value of available data, including genomic data and guidance regarding the Company's future performance and results of operations. The Company's views and assumptions on which these forward-looking statements are based may prove to be incorrect. As a result, matters discussed in any forward-looking statements are subject to risks, uncertainties and changes in circumstances that may cause actual results to differ materially from those discussed or implied by any forward-looking statements. Important factors that could cause actual results to differ materially from those implied by forward-looking statements are disclosed under "Risk Factors" and "Management's Discussion and Analysis of Financial Condition and Results of Operations" in the Company's reports filed with the Securities and Exchange Commission ("SEC"), including its annual report on Form 10-K filed on February 28, 2023, and other reports it files from time to time. Because of these factors, you should not rely upon forward-looking statements as predictions of future events. The forward-looking statements in this presentation are made only as of the date hereof, and, except as required by law, the Company assumes no obligation to update any forward-looking statements in the future. The company's reports filed with the SEC, including its annual report on Form 10-K for the year ended December 31, 2022, filed with the SEC on February 28, 2023, and the other reports it files from time to time, including subsequently filed quarterly and current reports, are made available on the company's website upon their filing with the SEC. These reports contain more information about the company, its business and the risks affecting its business, as well as its results of operations for the periods covered by the financial results included in this presentation.

This presentation also includes market data and forecasts with respect to the industry in which the Company operates. In some cases, the Company relies upon and refers to market data and certain industry forecasts that have been obtained from third-party surveys, market research, consultant surveys, publicly available information and industry publications that the Company believes to be reliable. These data and estimates involve a number of assumptions and limitations, and you are cautioned not to give undue weight to such estimates.

Non-GAAP Financial Measures

This presentation contains certain supplemental financial measures that are not calculated pursuant to U.S. generally accepted accounting principles ("GAAP"). These non-GAAP measures are in addition to, not a substitute for or superior to, measures of financial performance prepared in accordance with GAAP. A reconciliation of non-GAAP measures to GAAP measures is contained in this presentation



Leadership Team



Ming Hsieh Chief Executive Officer

Experienced operational leader, entrepreneur and philanthropist

Previously CEO, President, and Chairman of Cogent Systems

Member of the National Academy of Engineering; Fellow of the National Academy of Inventors; Trustee of USC





Paul Kim Chief Financial Officer

Experienced financial leader and Certified Public Accountant

Previously CFO of Cogent Systems; sold to 3M for \$943M in 2010

B.A. in Economics from University of California at Berkeley

COGENT



Dr. Harry Gao Lab Director and Chief Scientific Officer

Previously Lab Director at City of Hope

Clinical molecular genetics training fellowship and post-doctoral fellowship at Harvard Medical School

M.S. in Immunology, and M.D. and Ph.D. in Microbiology, Immunology, and Medical Genetics

Cityof Hope



James Xie **Chief Operating** Officer

Responsible for managing all global operations, product vision and product engineering

Served as an SVP of Cogent

B.A. in Engineering, M.S. in Industrial Engineering and an M.S. in Computer Science

COGENT



Brandon Perthuis Chief Commercial Officer

Extensive experience leading genetic testing commercialization programs since 2003

Previously VP of Sales and Marketing of the Medical Genetics Laboratory at Baylor College of Medicine

Prior to Baylor, held senior roles at PerkinElmer and Spectral Genomics













Dr. Lawrence Weiss Chief Medical Officer

Esteemed background in molecular science and pathology

Most recently Chief Medical Officer at NeoGenomics; prior senior role at Clarient.

Chairman Emeritus of

Pathology at City of Hope National Medical Center







Dr. Ray Yin

President, Pharma

Founder & CEO, ANP

Former Team Leader of

Nanobiotechnology for Chem/Bio Defense, U.S. Army Research Laboratory

Technologies, Inc.









About Fulgent

We are a premier global, technology-based genetic testing company focused on transforming patient care in oncology, infectious and rare diseases, and reproductive health.



Mission

Develop flexible and affordable diagnostics and therapeutics that improve the everyday lives of those around us.

Core Values

- Innovation
- Customer Service and Commitment
- Quality and Efficiency
- Our People

Strategy

- Leverage our proprietary technology platform for broad application
- Further clinical/regulatory program for Pharma
- Operational excellence
- Disciplined M&A

4

Strategic Vision – A One-Stop Solution for Cancer Care



To build a vertically integrated solution to combat cancer early detection | clinical diagnostics | post treatment monitoring | drug discovery and cancer treatment





FULGENT PHARMA

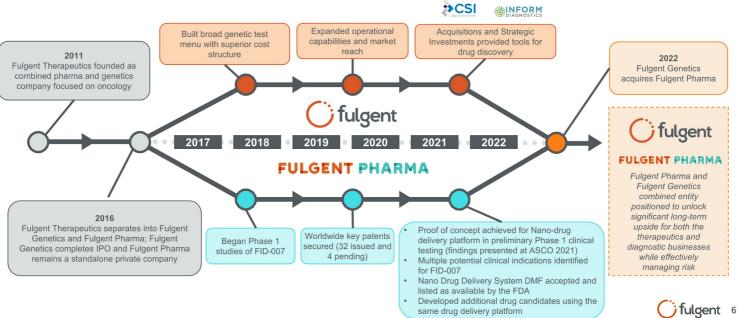
Leading Genetic Testing Company Offering Tech-Enabled Diagnostic Solutions

Nano-Drug Delivery Platform Exciting Cancer Therapeutic Opportunity Realizing Precision Medicine Potential

Therapeutic and Diagnostic Entity Providing Comprehensive Solutions Across the Cancer Care Continuum

- Vertically integrated "one-stop" solution across the healthcare chain following the CSI, Inform Diagnostics, and Pharma acquisitions
- Proprietary nano drug delivery technology platform serves as an underpinning technology between diagnostic and pharm to help create a more sustainable and profitable business model in precision medicine for years to come
- Addition of a talented scientific team creates a strong synergy and competitive advantage that may be leveraged across the combined
- Potential near-term opportunity includes shortened 505(b)(2) drug development and commercialization timelines and potential long-term opportunity leverages large data insights and novel analytical tools from diagnostics business to enable additional precision medicine pipeline through organic or partnered development strategies
- Commitment to continue growing diagnostic and therapeutic opportunities through organic investments and M&A
- Seasoned management team along with strong cash position allow Fulgent to enter therapeutic opportunities while managing risk





Long-Term Vision: Fulgent Continuum of Care





- Transforms from a service company to a combined diagnostic and therapeutic company focused on precision medicine
- Large oncology market opportunity
- Careful pipeline management will responsibly engage therapeutic opportunities while managing potential
- Valuable, diverse assets and future sustainable revenue and margins



FULGENT PHARMA

- Well-funded by diagnostics to advance H&N therapy trials and commercialization process
- Genomics data accelerates pipeline therapeutics development, e.g. spatial biology for tumor microenvironment profiling
- Long-term opportunity to leverage data insights from diagnostics to enable precision medicine through proprietary or partnered development strategies
- Manufacturing capability to aid drug development



DIAGNOSTICS



+17%

Q3 YoY Core Revenue Increase

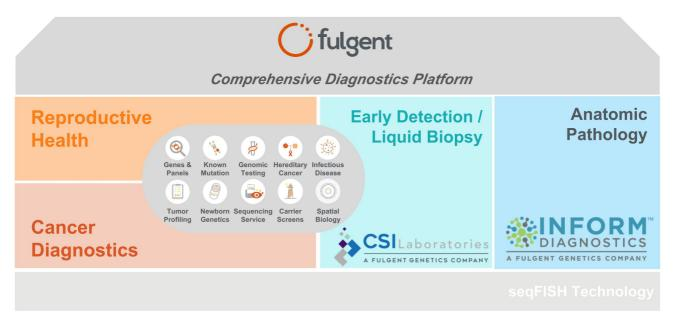
18,400+ GENES | 900+ PANELS **CUSTOMIZABLE OFFERINGS**

Positioned for Growth

- Proprietary technology platform allows for rapid scaling of a 1 broad, flexible test menu
- Next-generation sequencing (NGS) platform 2 complemented with growing portfolio of emerging testing technologies with a focus on oncology
- 3 Well-positioned to execute on a growth strategy that includes organic and inorganic initiatives, including:
 - Transformational acquisition of Inform Diagnostics
 - Ramping of CSI Labs
 - Scaling partnerships
 - Potential future acquisitions with a strategy of short- and longterm ROI, tangible synergies, and efficient capital deployment



Building Diagnostics Platform and Capabilities





Target Market Opportunity



Cancer Diagnostics

\$80B market

Early Detection / Liquid Biopsy \$18B market¹

Reproductive Health
\$8B market²

Pharma Services \$50B market³

Market sizes sourced from Wall Street equity research Market size sourced from Frost & Sullivan, October 2022 Market size sourced from Research and Markets, April 2022



What Sets Fulgent Diagnostics Apart?

Leads to a Broader Test Menu

- 18,400+ single-gene tests ⁽¹⁾
- 900+ panels
- Whole Genome and Exome
- Flexibility enables custom tests for any genes or conditions
- Preset panels have grown 350% since IPO in 2016

And a Better Cost Structure

- Lab efficiencies, automation and scale have translated to a sustainable cost structure
- Partnerships create leverage with sales and marketing
- Process 100% of volume without the need for outsourcing



Superior Cost Structure

Extensive Test Menu

Technology Platform

1) Represents genes covered by single-gene tests.

A New Approach to NGS

Comparison and suppression algorithms Comprehensive analytics

Proprietary probes and engineered chemistry

powered by AI and ML



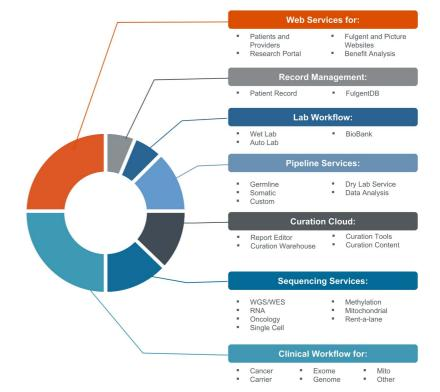
Proprietary Technology Platform

Differentiated Technology...

- Engineered genetic biochemistry, including reagents and probes
- Data suppression and comparison algorithms
- Adaptive learning software
- Automated reporting

...Provides a Multitude of **Advantages**

- Broad test menu
- Ability to rapidly develop and launch new
- Customizable test offerings
- Lower costs per billable test
- High efficiency



Broad Capabilities



Next Generation Sequencing Opportunities

Recent Traction with:

- Hereditary Cancer
- Cardiovascular Genetics
- Reproductive Health
- Neurodegenerative Genetics

Newly launched pharmacogenetic test

Aggressively expanding sales and commercial organization



Specialized **Oncology Testing**

Wide Array of Technologies

Services Include:

- Flow cytometry
- Cytogenetic analysis
- Fluorescence in-situ hybridization (FISH)
- Immunohistochemistry
- Molecular genetics
- Consultations in hematopathology and surgical pathology
- NGS



Comprehensive Anatomic Pathology Services

Broad Capabilities

- Breast pathology
 Gastrointestinal pathology
 Cormatonathology
 Gastrointestinal pathology
 Hematopathology
- Urologic pathology

Managed care contract network and physician relationships leveraged to provide diagnostic products and services complementary to Fulgent's portfolio

Expansive geographic presence with several CLIA-licensed laboratories across the United States



Technology Platform Case Study: COVID-19

Fulgent deployed its technology platform to rapidly respond to the COVID-19 Pandemic, scaling operations to provide tests with reliable results and rapid turnaround time



Next Generation Sequencing for COVID-19

- Research driven platform worked with local and federal government on genomic studies
- CDC contract awarded to Fulgent, worth up to \$47M to study SARS-CoV-2 using Fulgent's NGS platform
- Capacity of 10,000 NGS tests per day
- **Used** to identify new strains and mutations



Commercialized COVID-19 Testing Primarily RT-PCR Based Testing

Contracts with:

- School systems
- Nursing homes
- Athletic organizations
- Specialty health clinics
- Travel organizations
- Government agencies

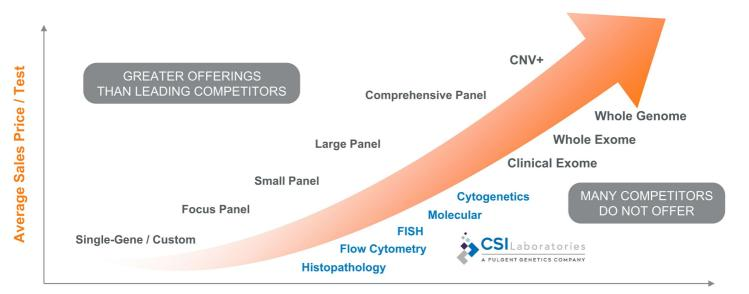
Offered through:

- Drive-through sites
- Picture at-home kits
- Managed on-site programs

Result: 19.3M COVID-19 tests delivered between 2020-2022, generating >\$1.7B in revenue for Fulgent

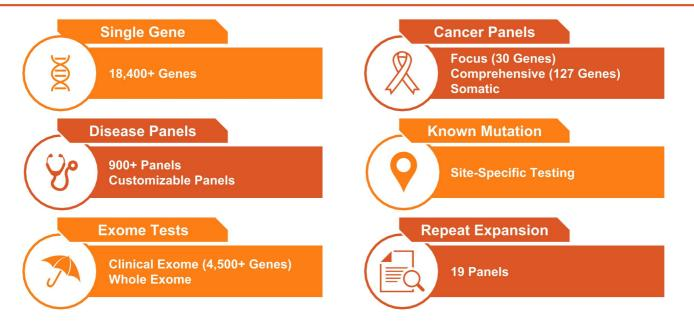


Scalable and Affordable Menu for Customers



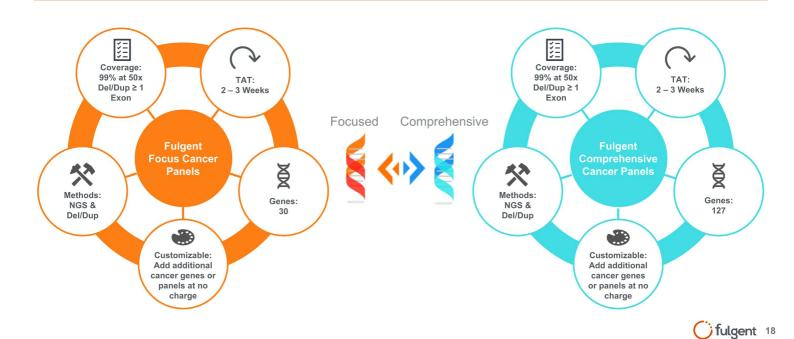
fulgent 16

NGS Testing – Offerings



Cifulgent 17

NGS Testing – Germline Oncology Test Menu



Oncology Testing Platforms



- Expansive heme and solid tumor menu
- STAT testing available - PML/RARA <1 day
- CD138 cell enrichment for PCM
- 3-5 Day turnaround time



Histology

- 225+ stains
- Platform agnostic Roche, Agilent and Leica IHC
- Three levels of service -Tech, Global, Consultative
- PD-L1 Various IVD platforms and indications
- <1-2 Day turnaround



Cytogenetics

- Oncology and constitutional
- >20% abnormality detection
- Mitogen stimulation/dual culture
- DSP30 (detection of B-cell disorders)
- Interleukin 4 for plasma cell
- Phytohemagglutinin and Interleukin 2 (detection of Tcell disorders)
- Children's Oncology Group approved
- 5-7 Day turnaround time



Flow Cytometry

- 10-color platform
- Comprehensive panel design
- High-sensitivity for paroxysmal nocturnal hemoglobinuria
- Expert analysis and interpretation
- 12-24 Hour turnaround



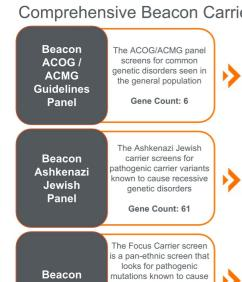
Molecular

- Hematology and solid tumor menu
- Extensive single gene menu
- NGS
- Solid tumor liquid biopsy NGS offering
- 5-7 Day turnaround time [NGS 8-10 Days]



NGS Testing – Panel Deep Dive

Comprehensive Beacon Carrier Screening Tests



autosomal recessive and X-linked disorders Gene Count: 30

Focus Panel

The Expanded Panel screens for more than 400 recessive and X-linked Beacon conditions that covers people of all ethnic **Expanded** Panel backgrounds Gene Count: 427

> Beacon787 **Panel**

One of the largest panels available for those seeking the most comprehensive testing option

Gene Count: 787



Beacon Carrier Screening

- NGS of entire genes, not just hotspots
- Deletion and duplication analysis
- Proprietary algorithms for pseudogenes
- TAT: 2 Weeks



NGS Testing – Reproductive Services: PGT-A

PGT-A Can Expand a Patient's Prospects of a Successful Pregnancy



number of chromosomes have a better chance of resulting in successful

Reduced Risk of **Miscarriage**

Embryos with an abnormal number of chromosomes (aneuploid) typically do not result in successful pregnancy or may result in birth defects



More Confidence in Transferring a Single **Embryo**

Avoid health risks associated with twin or triplet pregnancies that can occur from multiple embryo implantation

Fewer Number of Embryo Transfer Cycles Needed

Reduce the amount of time to pregnancy and the costs of additional IVF cycles



Preimplantation Genetic Testing for Aneuploidy (PGT-A) can identify potentially abnormal embryos for transfer in IVF, thereby expanding a patient's prospects of a successful pregnancy

Who is PGT-A testing for?

Women 35+

Those who have experienced miscarriages

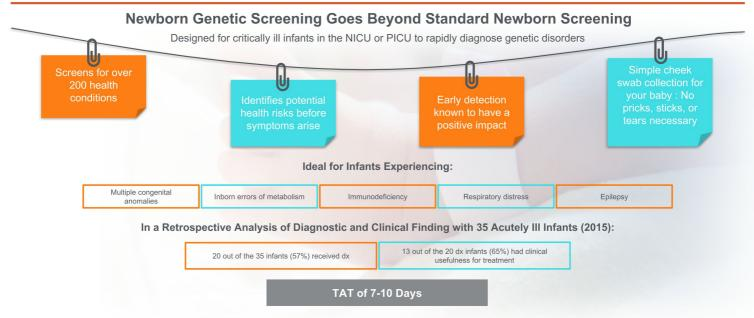
Those who want to reduce the likelihood of having multiples

Couples experiencing male factor infertility

Those who have experienced IVF failure



NGS Testing - Rapid Whole Genome for Newborns



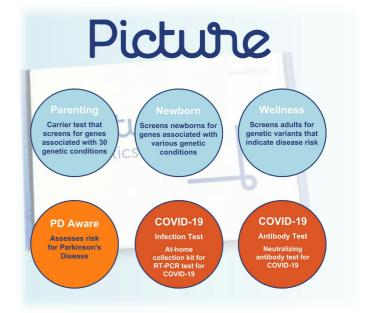
igent 22

Consumer Initiated Tests – Picture Genetics

Targeting the Large Consumer Market with Picture Genetics

Launched in 2019 with significant growth amid COVID-19

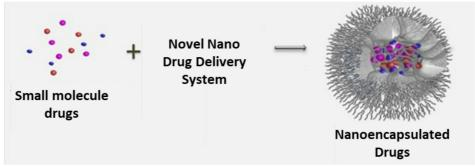
- A consumer-focused offering that merges clinical utility with accuracy of an accredited lab
- Extends Fulgent's NGS capabilities to a broader market
- Validated by successfully scaling to several million billable tests performed within months for COVID-19, after receiving an EUA
- Performs a complete sequencing (vs genotyping) analysis for better, more accurate results
- Patient-friendly with easy to use "order from home" model - no doctor office visits or insurance necessary, though many tests are eligible for reimbursement
- Full service offering that includes analysis and genetic counseling support







Nano-Drug Delivery Platform Overview



Platform Advantage:

Soluble in both water and various organic solvents and capable of hot melt mixing with APIs

- Many drug candidates in the industry failed during preclinical and clinical development and testing due to poor water solubility
- Nanoencapsulation produces amorphous drug candidates with improved solubility and potentially enhanced absorption, drug PK profiles, safety and efficacy
- · Broadly applicable to both IV and oral drug delivery formulations
- Potentially shortened development timeline
- · Plug and play drug delivery platform provides multiple shots on goal
- Simple and low-cost production process



FID-007 Program Overview

FID-007 Phase I First in Human Clinical Trial -**Preliminary Findings (n=40 patients)**

- Dose levels up to 160 mg/m²/week with manageable safety profile
 - RP2D at 125 mg/m²/week
- There is preliminary evidence of anti-tumor activity in 40 heavily pre-treated patients across different tumor types (ORR = 18%)
- No high-grade neuropathy often seen in other taxanes
- Updated clinical data presented at ASCO 2023

A Phase 1 Trial of FID-007, a Novel Nanoparticle Paclitaxel Formulation, in Patients with Solid Tumors Jacob Thomas¹, Diane Habbi¹, Diane Hama^{1/2}, Ierne Kang¹, Syma Igbal¹, Jorge Nieva¹, Denice Tsao-Wei¹, Francisco Acosta¹, Ming Hiseh¹, Yilong Zhang¹, Anthomy El-Khouein¹, ¹University of Southern California, Norris Comprehensive Cancer Center; ³Hoag Memorial Hospital; ³Fulgert Pharma



FID-007 Phase I Preliminary Highlights (as of 6/2/23):

H&N Cancer

57% ORR and 71% DCR were observed in 7 heavily treated H&N patients. Among them, 6/7 had prior Taxane treatment.

Ampullary/Pancreatic

50% ORR and 75% DCR were seen in 4 heavily treated ampullary and pancreatic patients

Note: all findings are preliminary


1. DCR includes Stable Disease (SD), Partial Response (PR), Complete Response (CR)



FID-007 Clinical Data Presented at ASCO 2023

Table 1: Patient B: Characteristic Years of Age, Median (Range) Gender Female Male Race/Ethnicity White or Caucasian Hispanic Black or African American Asian (including Indian) ECOG PS Level (mgim²) 1 15 2 30 3 60 4 80 5 100 5 100 6 125 7 160 6b² 125 a. Two patients in 11 (28%) 19 (48%) 1 (3%) 9 (23%) 11 (28%) 28 (70%) 1 (3%) 2 (1 - 5) 11 (28%) 4 (10%) 11 (28%) 14 (35%)

	Number Of Patients With Maximum Grade Toxicity Experienced					
Toxicity	Grade 1 or 2	Grade 3	Grade 4			
Alopecia	21 (53%)	0	0			
Rash maculo-papular	16 (40%)	11 (28%)	0			
Pruritus	16 (40%)	0	0			
Fatigue	15 (38%)	0	0			
Anorexia	12 (30%)	1 (3%)	0			
Nausea	12 (30%)	0	0			
White blood cell decreased	11 (28%)	5 (13%)	3 (8%)			
Anemia	10 (25%)	6 (15%)	0			
Dysgeusia	10 (25%)	0	0			
Neutrophil count decreased	9 (23%)	3 (8%)	5 (13%)			
Peripheral sensory neuropathy	9 (23%)	0	0			
Dry skin	8 (20%)	0	0			
Palmar-plantar erythrodysesthesia syndrome	7 (18%)	0	0			
Constipation	6 (15%)	0	0			
Vomiting	6 (15%)	0	0			
Diarrhea	5 (13%)	0	0			
Arthralgia	4 (10%)	0	0			
AST	4 (10%)	0	0			






Table 4: Tumor Responses and Outcomes Overall, Characteristic N = 40Total Courses Completed, Median (Range) 2 (1 - 30) Best Response* 7 (18%) SD 14 (35%) PDa 18 (45%) Duration of Follow-up (Months), Median (Range) 12.0 (0.4, 38.9)

- a. PD includes 4 patients who had clinical deteriorations prior to RECIST evaluation.
- * One patient response is pending

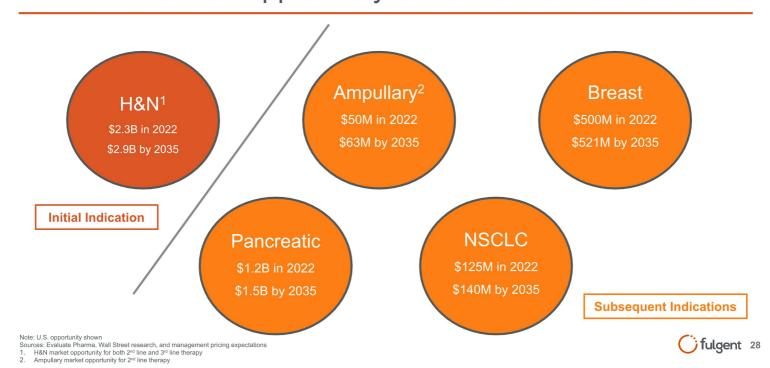




- Enrollment in a 10-patient expansion cohort at RP2D continues
 Based on overall tolerability, pharmacokinetics, and efficacy, the dose of 125mg/m2 has been chosen as the RP2D.
 There has been no grade 3 or higher peripheral neuropathy
 Combination studies are planned, including a phase 2 study in head and neck SCC



Potential Market Opportunity for FID-007



Pipeline Progress

- Wholly-owned drug candidate initially focused on Head & Neck (H&N), Pancreatic/Ampullary cancers
 - Seeking initial therapeutic indication for 2nd line treatment of H&N cancer
 - Exploring potential ampullary
- Potential FDA approval strategy uses 505(b)(2) studies, which may shorten clinical trial process and accelerate timeline to commercialization

Drug Candidates	Target	Indication	Pre-Clinical	Clinical P1	Clinical P2	Clinical P3	Milestones
FID-007	Cytotoxic	Head and Neck (H&N) (505(b)(2))					Begin P2 Enrollment in 1H24
Cytotoxic	Ampullary or ICI Resistant (505(b)(2))					Go/No-go Based on HN Study	
FID-022	Cytotoxic	Colon (505(b)(2))					IND Filing by YE24

Additional new targeted therapies in preclinical development focused on various cancers



FINANCIALS

Summary Financial Performance

17% growth year-over-year

\$45M LTM Operating Cash Flow as of Q3'23



Core Revenue excludes NGS COVID-19 test volume

fulgent 31

Financial Performance: Revenue Profile



(1) Core Revenue excludes NGS COVID-19 test volume

fulgent 32

2023 Financial Guidance Reiterated

Core growth reflects momentum across the business, including precision diagnostics, anatomic pathology, and pharma services

	Q4 2023	Full Year 2023
Core Revenue	\$64 M +16% y/y ¹	\$260 M +43% y/y ¹
GAAP EPS	+10% y/y 2	(\$2.15)
Non-GAAP EPS	2	(\$0.95)

Expected Cash, cash equivalents, and investments in marketable securities of approximately \$830 million as of December 31, 2023³

Core Revenue excludes NGS COVID-19 test revenue for more accurate year over year comparison purposes.
Refer to Full Year 2023 guidance.
Cash expenditures may be higher or lower than currently estimated due to a variety of facts and circumstances, including as a result of the Company's ongoing stock repurchase program or other expenditures outside of ordinary course.



Balance Sheet

(in 000's)	Periods Ended					
	Dece	mber 31, 2022	September 3	30, 2023		
Assets Assets						
Cash & cash equivalents	\$	79,506	\$	84,076		
Marketable securities		446,729		383,726		
Trade accounts receivable, net		52,749		49,277		
Other current assets		48,889		32,776		
Total current assets		627,873		549,855		
Marketable securities, long-term		326,648		383,659		
Redeemable preferred stock investment		12,385		15,158		
Fixed assets, net		81,353		85,265		
Intangible assets, net		150,643		144,489		
Goodwill		143,027		141,844		
Other long-term assets		44,124		38,128		
Total assets	\$	1,386,053	\$	1,358,398		
Liabilities and Stockholders' Equity						
Accounts payable	\$	23,093	\$	15,772		
	\$	23,093 3,199	\$	15,772 2,586		
Accounts payable	\$,	\$			
Accounts payable Contract liabilities	\$	3,199	\$	2,586		
Accounts payable Contract liabilities Customer deposit	\$	3,199 10,895	\$	2,586		
Accounts payable Contract liabilities Customer deposit Investment margin loan	\$	3,199 10,895 14,999	\$	2,586 18,861		
Accounts payable Contract liabilities Customer deposit Investment margin loan Other liabilities	\$	3,199 10,895 14,999 63,992	\$	2,586 18,861 - 59,345		
Accounts payable Contract liabilities Customer deposit Investment margin loan Other liabilities Total liabilities Stockholders' equity Accumulated income	\$	3,199 10,895 14,999 63,992 116,178 486,588 780,097	\$	2,586 18,861 - 59,345 96,564 514,265 744,433		
Accounts payable Contract liabilities Customer deposit Investment margin loan Other liabilities Total liabilities Stockholders' equity Accumulated income Total Fulgent stockholders' equity	\$	3,199 10,895 14,999 63,992 116,178 486,588	\$	2,586 18,861 - 59,345 96,564 514,265		
Accounts payable Contract liabilities Customer deposit Investment margin loan Other liabilities Total liabilities Stockholders' equity Accumulated income	\$	3,199 10,895 14,999 63,992 116,178 486,588 780,097 1,266,685 3,190	\$	2,586 18,861 - 59,345 96,564 514,265 744,433 1,258,698 3,136		
Accounts payable Contract liabilities Customer deposit Investment margin loan Other liabilities Total liabilities Stockholders' equity Accumulated income Total Fulgent stockholders' equity	\$	3,199 10,895 14,999 63,992 116,178 486,588 780,097 1,266,685	\$	2,586 18,861 - 59,345 96,564 514,265 744,433 1,258,698		

Cifulgent 34

Non-GAAP Financial Adjustments

(in 000's)	2022				FY 2023			
VI 5555/	Q1	Q2	Q3	Q4	2022	Q1	Q2	Q3
Revenue	\$320,268	\$125,341	\$105,655	\$67,704	\$618,968	\$66,168	\$67,853	\$84,687
Cost of revenue	77,725	60,065	59,560	54,717	252,067	47,357	47,281	44,843
Gross profit	\$242,543	\$65,276	\$46,095	\$12,987	\$366,901	\$18,811	\$20,572	\$39,844
Gross margin	75.7%	52.1%	43.6%	19.2%	59.3%	28.4%	30.3%	47.0%
Equity-based compensation included in cost of revenue	1,465	2,243	2,475	2,521	8,704	2,394	2,359	2,621
Non-GAAP gross profit (excluding equity-based compensation)	\$244,008	\$67,519	\$48,570	\$15,508	\$375,605	\$21,205	\$22,931	\$42,465
Non-GAAP gross margin	76.2%	53.9%	46.0%	22.9%	60.7%	32.0%	33.8%	50.1%
Operating expenses								
Research and development	\$5,989	\$6,905	\$7,507	\$8,509	\$28,910	\$9,782	\$9,692	\$10,014
Selling and marketing	7,940	10,866	9,859	10,253	38,918	10,083	10,723	10,161
General and administrative	25,775	30,240	26,266	28,793	111,074	21,802	17,993	17,498
Amortization of intangible assets	906	1,575	2,006	2,010	6,497	1,968	1,962	1,957
Restructuring costs	_	2,896	105	(26)	2,975	_	_	_
Total operating expenses	40,610	52,482	45,743	49,539	188,374	43,635	40,370	39,630
Operating profit (loss)	\$201,933	\$12,794	\$352	(\$36,552)	\$178,527	(\$24,824)	(\$19,798)	\$214
Operating margin	63.1%	10.2%	0.3%	-54.0%	28.8%	-37.5%	-29.2%	0.3%
Equity-based compensation included in operating expenses	4,151	5,787	6,497	7,501	23,936	7,871	7,964	8,281
Acquisition-related cost included in General and administrative	1,251	5,158	166	1,359	7,934			_
Non-GAAP operating profit (loss) (excluding equity-based								
compensation, amortization, restructuring costs & acquisition-relate	i							
costs)	\$209,706	\$30,453	\$11,601	(\$23,187)	\$228,573	(\$12,591)	(\$7,513)	\$13,073
Non-GAAP operating margin	65.5%	24.3%	11.0%	-34.2%	36.9%	-19.0%	-11.1%	15.4%

fulgent 35

